

NEWLY BUILT RESIDENTIAL BUILDINGS AND DWELLINGS COMPLETED IN THE SECOND QUARTER OF 2012 (PRELIMINARY DATA)

According to the preliminary data of the National Statistical Institute in the second quarter of 2012 the number of newly built residential buildings was 520 (Annex, Table 1) and compared to the corresponding quarter of 2011 decreased by 26.3%. The newly built dwellings in them were 2 175 or by 40.1% fewer (Figure 1).

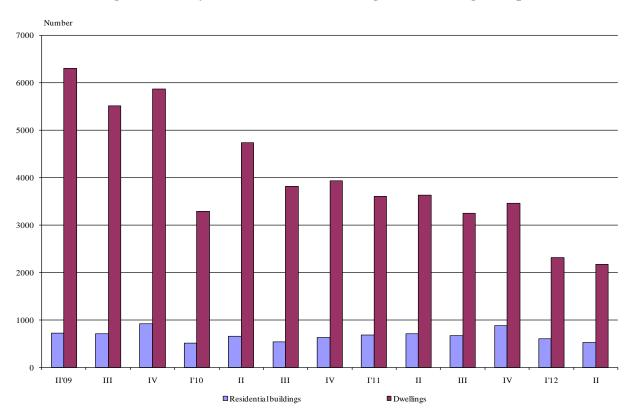
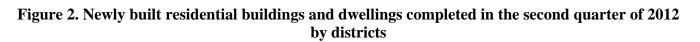
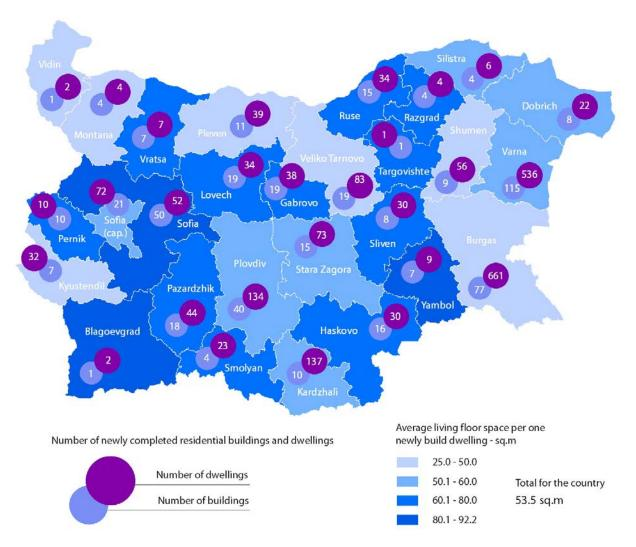


Figure 1. Newly built residential buildings and dwellings completed

The highest number of the residential buildings and dwellings has been built in the district Varna - 115 buildings with 536 dwellings in them, district Burgas - 77 residential buildings with 661 dwellings and district Sofia - 50 residential buildings with 52 dwellings (Figure 2).







In the second quarter of 2012 the useful space of the newly built dwellings was 184.1 thousand sq. m or by 34.9% less than the same quarter of 2011. The living floor space also decreased by 38.4% to 116.3 thousand sq. m (Figure 3).

At the same time the average useful floor space of the newly built dwelling increased from 77.9 sq. m in the second quarter of 2011 to 84.7 sq. m in the same quarter of 2012.

The biggest average useful floor space of a newly built dwelling was recorded in the district Targovishte - 178.0 sq. m and district Sofia - 142.8 sq. m, and the smallest one in the district Vidin - 36.0 sq. m and district Shumen - 57.9 sq. m.



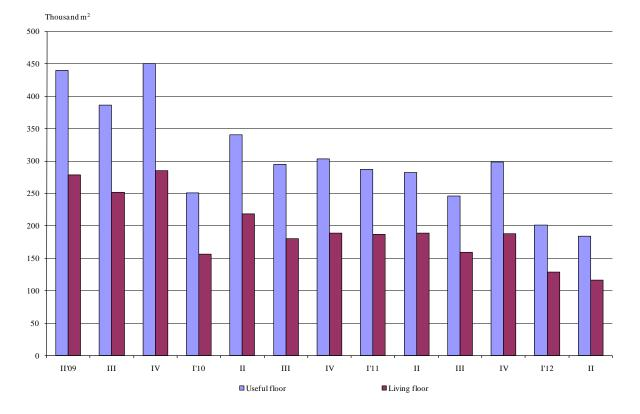


Figure 3. Useful floor space and living floor space of the newly built dwellings completed



Methodological notes

The statistical data about the newly built residential buildings and dwellings was developed on the basis of the quarterly reports obtained from the municipal administrations.

In the scope of the survey were the newly built residential buildings with approved record of handover Form 16 or a valid usage license according to Regulation N_{2} 2/31.07.2003 of the Ministry of Regional Development and Public Works.

Living floor space is the floor space of living-rooms, bedrooms, recesses for sleeping, dining-rooms, the rooms for day-stay, cabinets and libraries of scientists and drawing-rooms but does not include the space of the kitchens.

Service floor space is the floor space of the rooms and kitchens with less than 4 square meters floor space, vestibules with a portal or an other screen, corridors, bathrooms, toilets, larders, hanging closets, other service rooms such as drying-rooms, laundries or balconies not depending on their space. The space of kitchens with over 4 sq. m. floor space is shown separately.

The useful floor space of the dwelling is sum of the living-floor-space, service floor space and the space of the kitchens.



Annex

Table 1

Newly build residential buildings and dwellings completed in the second quarter of 2012^1

| Districts | Newly completed residential buildings and dwellings - number | | Useful floor space of newly built dwellings - sq. m | | | |
|----------------|--|-----------|---|-----------------------|------------------------|-------------------|
| | Buildings | Dwellings | Total | Living floor space | Service floor space | Space of kitchens |
| Total | 520 | 2175 | 184139 | 116274 | 54688 | 13177 |
| Blagoevgrad | 1 | 2 | 233 | 172 | 33 | 28 |
| Burgas | 77 | 661 | 52609 | 30556 | 19857 | 2196 |
| Varna | 115 | 536 | 43599 | 28761 | 12982 | 1856 |
| Veliko Tarnovo | 19 | 83 | 5795 | 3678 | 1802 | 315 |
| Vidin | 1 | 2 | 72 | 50 | 10 | 12 |
| Vratsa | 7 | 7 | 784 | 423 | 262 | 99 |
| Gabrovo | 19 | 38 | 5218 | 2711 | 2114 | 393 |
| Dobrich | 8 | 22 | 2173 | 1261 | 670 | 242 |
| Kardzhali | 10 | 137 | 11317 | 7813 | 1973 | 1531 |
| Kyustendil | 7 | 32 | 2217 | 1484 | 539 | 194 |
| Lovech | 19 | 34 | 3872 | 2205 | 1090 | 577 |
| Montana | 4 | 4 | 306 | 180 | 81 | 45 |
| Pazardzhik | 18 | 44 | 5378 | 3059 | 1652 | 667 |
| Pernik | 10 | 10 | 1056 | 624 | 321 | 111 |
| Pleven | 11 | 39 | 2794 | 1740 | 764 | 290 |
| Plovdiv | 40 | 134 | 11438 | 7606 | 2904 | 928 |
| Razgrad | 4 | 4 | 496 | 268 | 171 | 57 |
| Ruse | 15 | 34 | 3784 | 2299 | 1099 | 386 |
| Silistra | 4 | 6 | 715 | 311 | 340 | 64 |
| Sliven | 8 | 30 | 2892 | 1950 | 793 | 149 |
| Smolyan | 4 | 23 | 1955 | 1410 | 382 | 163 |
| Sofia | 50 | 52 | 7426 | 4795 | 1909 | 722 |
| Sofia capital | 21 | 72 | 5542 | 4049 | 580 | 913 |
| Stara Zagora | 15 | 73 | 5232 | 3781 | 832 | 619 |
| Targovishte | 1 | 1 | 178 | 75 | 94 | 9 |
| Haskovo | 16 | 30 | 2567 | 2009 | 359 | 199 |
| Shumen | 9 | 56 | 3241 | 2231 | 700 | 310 |
| Yambol | 7 | 9 | 1250 | 773 | 375 | 102 |

¹ Preliminary data.